Service Bulletin

SUBJECT: TO IMPROVE PICTURE AND SOUND NOISE DATE: MARCH, 2005

Model & Manual No.	Performed at factory	Priority		
Shown below		 () S. All Products. () A. Items in JVC/Dealer stock/Service return goods. () B. JVC stock/Units returned for service. () C. Sold items returned for service. (x) D. Only Units related to this bulletin. 		
Reference Information		() E. Others.		
Revise one of the wire position of page 7/9 due to miss print of "-4"				

<Models>

DR-M10SUS : No. XA019 DR-M10BE : No. XA020 DR-M10SAA : No. YD025 DR-MV1SUS : No. YD006 DR-MH20SE : No. YD027 DR-M10SAA2: No. YD025B DR-MH20SUS: No. YD026 : No. YD027 DR-MV1SAA : No. YD036 DR-MH30SE DR-MH30SUS: No. YD026 DR-M10SEU : No. XA020 DR-MH30SAA: No. YD044 DR-MX1SUS : No. YD041 DR-MV1SEU : No. YD014 DR-M10SAG : No. YD025 : No. YD014 SR-MV30US No. YD012 DR-MV1BEU DR-MH30SAG: No. YD044 SR-MV50US : No. YD045 DR-M10SEK : No. XA020 DR-MV1SAS : No. YD036 DR-M10SUC : No. XA019 DR-M10BEK No. XA020 DR-M10SAX No. YD025 DR-MV1SUC : No. YD006 DR-MV1SEK No. YD014 DR-MH30SAX: No. YD044 DR-MH20SUC: No. YD026 DR-MV1BEK DR-M10STW: No. YD046 : No. YD014 DR-MH30STW: No. YD026 DR-MH30SUC: No. YD026 DR-MH20SEK: No. YD027 : No. XA019 DR-MH30SEK: No. YD027 DR-M10SUJ DR-MV1SUJ : No. YD022 DR-M10SER : No. XA020 DR-MH20SUJ: No. YD026 DR-MH30SER: No. YD027 DR-MH30SUJ: No. YD026 DR-M10SEF No. XA020 : No. YD014 DR-MV1SEF DR-MH20SEF: No. YD027 DR-MH30SEF: No. YD027

ATTACHMENT		
() NONE () SCHEMATIC DIAGRAM	() EXPLODED VIEW() COMPONENT/PWB LAYOUT	() ADJUSTMENT PROCEDURE (x) SEE NEXT PAGE

<Symptom>

After make the power on mode for a while, the green or white noise and sound noise occurs and then become the loading sutiation.



<Cause>

The clock of some type of IC1401 (DIGITAL BOARD ASSY) is unstable.

<Service measure>

1. Countermeasure for DR-M10, DR-MV1

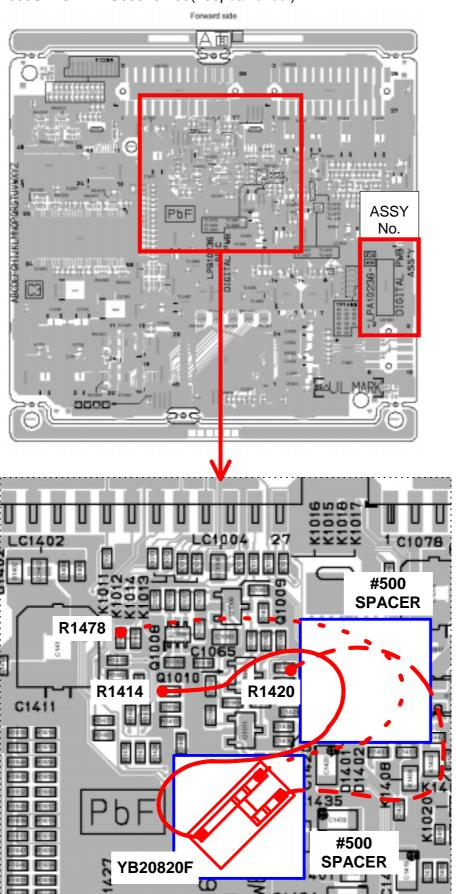
Check the the DIGITAL BOARD ASSY No..

Then select the relevant coumtermesure from the below table according to the DIGITAL BOARD ASSY No..

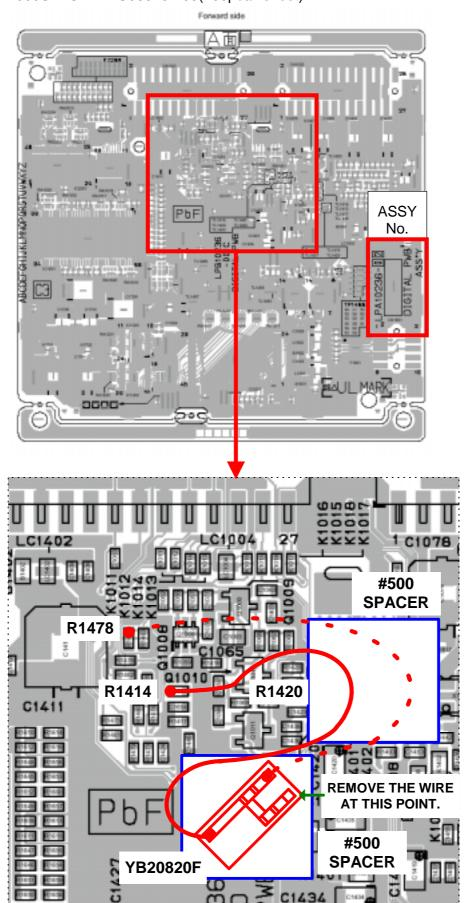
Then do the relevant cuontermesure as shown below.

			CARRIED OUT COUNTERMESURE	
MODELS		COUNTERMESURE	IN FACTRORY	
	ASSY No.	IN SERVICE	FOR VIDEO CLOCK	FOR AUDIO CLOCK
DR-M10SUS	LPA10236-01A, B, C	А	NOT COMPLIED WITH	NOT COMPLIED WITH
DR-M10SUC	LPA10236-01D	В	COMPLIED WITH	NOT COMPLIED WITH
DR-M10SUJ	LPA10236-01E ~	NEED NOT	COMPLIED WITH	COMPLIED WITH
DR-M10BE	LPA10236-03A, B, C	A	NOT COMPLIED WITH	NOT COMPLIED WITH
DR-M10SEU	L. 7.116266 667.1, B, G	7.		
DR-M10SEK	LPA10236-03D	В	COMPLIED WITH	NOT COMPLIED WITH
DR-M10BEK	1.7.16266 662		001111 2123 111111	
DR-M10SEF	LPA10236-03E	NEED NOT	COMPLIED WITH	COMPLIED WITH
DR-MV1SUS	LPA10236-05A, B, C, D	Α	NOT COMPLIED WITH	NOT COMPLIED WITH
DR-MV1SUC				
DR-MV1SUJ	LPA10236-05E, F	В	COMPLIED WITH	NOT COMPLIED WITH
SR-MV30US	·			
	LPA10236-05G ~	NEED NOT	COMPLIED WITH	COMPLIED WITH
DR-MV1SEU	LPA10236-06A, B	Α	NOT COMPLIED WITH	NOT COMPLIED WITH
DR-MV1BEU				
DR-MV1SEK	LPA10236-06C	В	COMPLIED WITH	NOT COMPLIED WITH
DR-MV1BEK				
DR-MV1SEF	LPA10236-06D~	NEED NOT	COMPLIED WITH	COMPLIED WITH
DR-M10SAA	LPA10236-07A	A	NOT COMPLIED WITH	NOT COMPLIED WITH
Dit Wilder Wt	LPA10236-07B	B	COMPLIED WITH	NOT COMPLIED WITH
	LPA10236-07C ~	NEED NOT	COMPLIED WITH	COMPLIED WITH
DR-M10SAA2	LPA10236-11A	A	NOT COMPLIED WITH	NOT COMPLIED WITH
	LPA10236-11B	B	COMPLIED WITH	NOT COMPLIED WITH
	LPA10236-11C ~	NEED NOT	COMPLIED WITH	COMPLIED WITH
DR-M10SER	LPA10236-08A	Α	NOT COMPLIED WITH	NOT COMPLIED WITH
	LPA10236-08B	В	COMPLIED WITH	NOT COMPLIED WITH
	LPA10236-08C ~	NEED NOT	COMPLIED WITH	COMPLIED WITH
DR-M10SAG	LPA10236-10A	A	NOT COMPLIED WITH	NOT COMPLIED WITH
	LPA10236-10B	В	COMPLIED WITH	NOT COMPLIED WITH
	LPA10236-10C ~	NEED NOT	COMPLIED WITH	COMPLIED WITH
DR-M10SAX	LPA10236-12A	Α	NOT COMPLIED WITH	NOT COMPLIED WITH
	LPA10236-12B	В	COMPLIED WITH	NOT COMPLIED WITH
	LPA10236-12C ~	NEED NOT	COMPLIED WITH	COMPLIED WITH
DR-M10STW	LPA10236-13A, B, C	Α	NOT COMPLIED WITH	NOT COMPLIED WITH
	LPA10236-13D	В	COMPLIED WITH	NOT COMPLIED WITH
	LPA10236-13E ~	NEED NOT	COMPLIED WITH	COMPLIED WITH
DR-MV1SAA	LPA10236-17A	А	NOT COMPLIED WITH	NOT COMPLIED WITH
	LPA10236-17B, C	В	COMPLIED WITH	NOT COMPLIED WITH
	LPA10236-17D ~	NEED NOT	COMPLIED WITH	COMPLIED WITH
DR-MV1SAS	LPA10236-20A	Α	NOT COMPLIED WITH	NOT COMPLIED WITH
	LPA10236-20B	В	COMPLIED WITH	NOT COMPLIED WITH
	LPA10236-20C ~	NEED NOT	COMPLIED WITH	COMPLIED WITH
SR-MV50US	LPA10236-21A	А	NOT COMPLIED WITH	NOT COMPLIED WITH
	LPA10236-21B	В	COMPLIED WITH	NOT COMPLIED WITH
	LPA10236-21C ~	NEED NOT	COMPLIED WITH	COMPLIED WITH

A) Add a SUB PWB ASSY (YB20820F1) on the DIGITAL BOARD ASSY as shown below. #500SPACER: PU59915-105(100pcs/1sheet)



B) Add a SUB PWB ASSY (YB20820F1) on the DIGITAL BOARD ASSY as shown below. #500SPACER: PU59915-105(100pcs/1sheet)



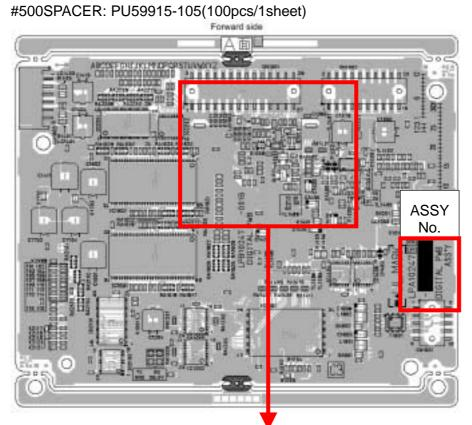
2. Countermeasure for DR-MH20, DR-MH30, DR-MX1 Check the the DIGITAL BOARD ASSY No..


Then select the relevant coumtermesure from the below table according to the the DIGITAL BOARD ASSY No..

Then do the relevant cuontermesure as shown below.

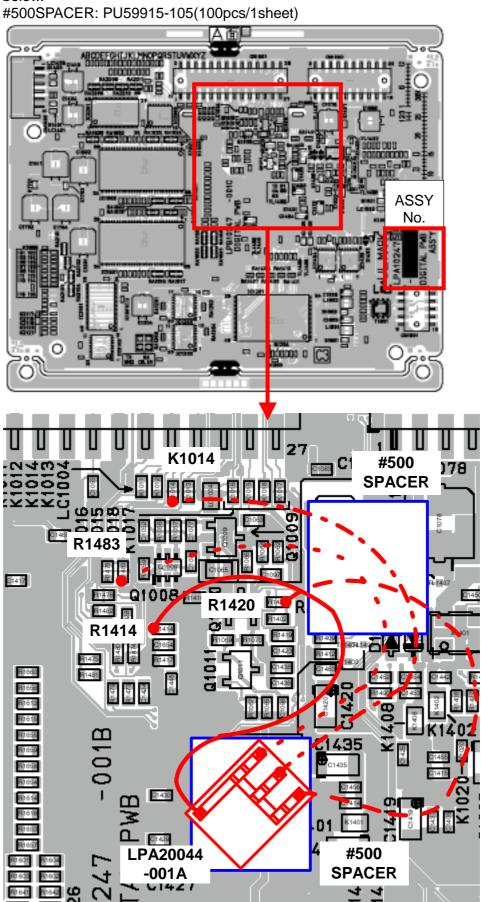
MODELS	DIGITAL BOARD ASSY No.	COUNTERMESURE IN SERVICE		OUNTERMESURE TRORY FOR AUDIO CLOCK
DR-MH20SUS DR-MH30SUS	LPA10247-01A, B, C	А	NOT COMPLIED WITH	NOT COMPLIED WITH
DR-MH20SUC DR-MH30SUC	LPA10247-01D	В	NOT COMPLIED WITH	NOT COMPLIED WITH
DR-MH20SUJ DR-MH30SUJ	LPA10247-01E	С	COMPLIED WITH	NOT COMPLIED WITH
DR-MH30STW	LPA10247-01F ~	NEED NOT	COMPLIED WITH	COMPLIED WITH
DR-MH20SE DR-MH30SE DR-MH20SEK	LPA10247-03A, B, C, D	А	NOT COMPLIED WITH	NOT COMPLIED WITH
DR-MH30SEK DR-MH30SER DR-MH20SEF	LPA10247-03E	В	NOT COMPLIED WITH	NOT COMPLIED WITH
DR-MH30SEF DR-MH30SAA DR-MH30SAG	LPA10247-03F	С	COMPLIED WITH	NOT COMPLIED WITH
DR-MH30SAX	LPA10247-03G ~	NEED NOT	COMPLIED WITH	COMPLIED WITH
DR-MX1SUS	LPA10247-05A, B, C LPA10247-05D ~	C NEED NOT	COMPLIED WITH COMPLIED WITH	NOT COMPLIED WITH COMPLIED WITH

A) Add a SUB PWB ASSY (LPA20044-001A) on the DIGITAL BOARD ASSY as shown below.





B) Add a SUB PWB ASSY (LPA20044-001A) on the DIGITAL BOARD ASSY as shown below.



C) Add a SUB PWB ASSY (LPA20044-001A) on the DIGITAL BOARD ASSY as shown below.

#500SPACER: PU59915-105(100pcs/1sheet)

